

# Home Learning

This week has certainly not been without its challenges, however the school has successfully rolled out its remote learning offer. Last week, a few year groups beta tested the system and found that children were very keen to engage and log into the demo lessons. There were a few issues, such as logging into Wonde, however most have been ironed out. Connection rates suggest that the vast majority of pupils can log into live lessons across multiple devices. Ryefield's KS1 and KS2 current engagement rate is 88% of the school population. The school is committed to pushing this engagement rate up into the 90's!

We believe that home learning is not something that either done to, or done for, but rather **done with**. Our teachers remain online and committed to offer support, guidance and encouragement. We hope that this goes someway to taking the pressure that parents are feeling with regard to supporting their child at home. It is gratifying to see so many of you supporting your child's learning, however it is important to remember the following: in order to get things right, sometimes we have to first get them wrong.

We have noticed that - on occasion - parents have interrupted the child's dialogue with the teacher to either correct them or give them the answer. We would ask that you allow them the time and space to think for themselves.

Ryefield's daily schedule include three live lessons, with follow up/finishing off tasks to be done after the lesson. Furthermore, we expect pupils to independently do the following:

• Independent reading (20 minutes a day)

- Times Tables practice (20 minutes a day) via <u>TT Rockstars</u>
  - Spelling practice (20 minutes a day) via Spelling Shed
- Memorising, researching and mind-mapping the facts on their topic Knowledge Organisers (10 minutes a day)

The school's offer exceeds government recommendations for primaries, in truth it is closer to that of secondary schools!

# Protocols for learning



We realise that we are venturing into new and uncharted waters. In order to make this a smooth transition we have some protocols that we would like parents and pupils to follow. We hope that this will iron out potential disruptions to lessons and intrusions to teachers evenings and weekends with their own families.

## Parent protocol

- Encourage their child to complete assigned work.
- If your child is absent due to sickness, then parents need to call the attendance line and report your student's absence.
- Within school opening hours, communicate concerns with teachers, related service staff, and/or support staff. It is unacceptable to contact staff at the weekend or after 16.30. Staff will

respond to email enquiries within 48 hours and within office hours. Persistent offenders will have their accounts suspended. No member of staff is to be contacted via social media.

- Consider appropriate working conditions for your child(ren) to find success throughout the entire school closure period.5. Support your child(ren)'s participation and engagement in Remote Learning each day.
- Supervise younger siblings so that they do not disturb with the live lesson.
- We ask that parents refrain from recording or taking pictures of their children working online or our teachers delivering lessons. We understand and appreciate that parents want to celebrate and highlight their children's accomplishments and those of their teacher(s). Unfortunately, this may result in the unintended consequence of discouraging our staff from participating in synchronous learning due to the level of exposure and, at times, inappropriate comments that are often posted online. Parents who are found to use their child's account to misuse the remote learning platform will find themselves (and their child) being suspended from Google Classroom.

## **Pupil protocol**

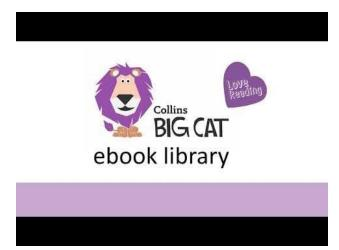
- Pupils must log on each day and complete the work set. When they have finished the work, it should be submitted via Google Classroom or the learning platform being used for the lesson.
- Pupils must complete their designated independent tasks within the specified timescale.
- If a pupil needs support, they should contact their teacher through Google Classroom or via email. [48 office hour window for response]
- All communication with teachers and classmates must be polite and respectful.
- Pupils must not comment and access the message board during anti-social hours, e.g. posting comments and sending messages at 23:30, persistent offenders will be muted and may have their account suspended.
- Pupils must be dressed appropriately; pyjamas, dressing gowns and fancy dress are not acceptable. You will be asked to leave the lesson and instructed to change before re-joining.
- Pupils are allowed to drink during live lessons; however they are not permitted to eat.
- Pupils will behave in the live lessons as they do in class, failure to behave will mean that they will be removed from the lesson.

# Daily Reading support



As a school, we champion the importance of reading to transform lives. We realise that the current situation presents huge challenges to refreshing your child's home reading books. Last week, we used part of the government's Catch Up Premium to subscribe to Big Cat Collins E-books. This will provide us with access to over 1000 levelled ebooks for use at both school and at home. It is easy to access and straight forward to set up, **the ebook library is perfect for children to practise reading books at the right level at home.** 

Next week, we will begin to distribute your child's login details. As with all passwords, we urge parents to either store them in a safe space, or take a photograph of them with your phone's camera.



How to upload work to Google Classroom

### How to upload photos to Google Classroom

When your child has completed the task set by the class teacher. Please take a photo and upload the photo by following these steps. This will 'hand in' the work to the class teacher.

S Tytom WO per	entano de		-		6.3550.	Janua		Dee 13 Jan	C	-	ALL OF D	-	-
		-		ione.	Lined for the	r arting act	oty Dark y	ioe.	-				
				Ste	ep 2 -	- Clic	k att	tach f	ile				
	e Kalari				÷	<b>- Clic</b> Janua		tach f	1	ur work		-	1

### Step 1 - Click Create / Add

Step 3 - Select the file(s) you wish to upload



Step 4 - Hand in the work



And you are done!

# Oak National Academy



Our class teachers use the resources on the Oak National Academy website to support the delivery of our topics. Should you wish to supplement the literacy and numeracy sessions, parents are welcome to follow their published schedule. The sites hosts almost 10,000 free lessons and resources. Made by teachers, for every teacher and every pupil. Your teacher may direct your child to this site for independent learning task.

Click on the link above to visit the site.

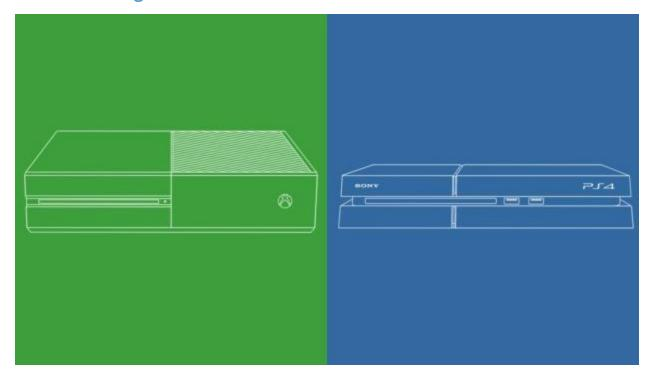
## Access Google Classroom with a £29 Amazon Fire Stick





Click here to learn how to access the resources on a Fire Stick.

Access Google Classroom with a PS4 or Xbox One. **11,000 people have** accessed our guide!



Click here for a link to a guide on how to access all of the resources on a games console.

# Nursery

### Remote Learning

### Nursery W/C 04/01/2021

### Here is an outline of the Remote Learning for this week:

Learning Platform	Activity	Done?				
Education City	Literacy – How to Build a Snowman Maths – Sten by ten – Count to 10					
090 BEELER STAND IN DESCE						
	Maths – Count the objects on the Snowman					
	Science – Rain or Shine					
Google Classroom –	Literacy – `Where's my Teddy?' by Jez Alborough					
Where's My	Maths - Counting using I:I correspondence					
Teddy?	Communication & Language – Rhyming Basket					
	Communication & Language – Positional Language Game					
	Expressive Arts & Design - Teddy craft					
Google Classroom - Phonics: Sound Discrimination	Select a different activity each day					
Google Classroom – Additional Materials	Colouring/ Tracing/ design a teddy					
Google Classroom – Daily Story Time	Daily Story Time with Mrs McGee/ Miss Sheppard					

# Please upload any photos of activities and work that you complete with your children to google classroom. I would love to see what your children have been learning at home.

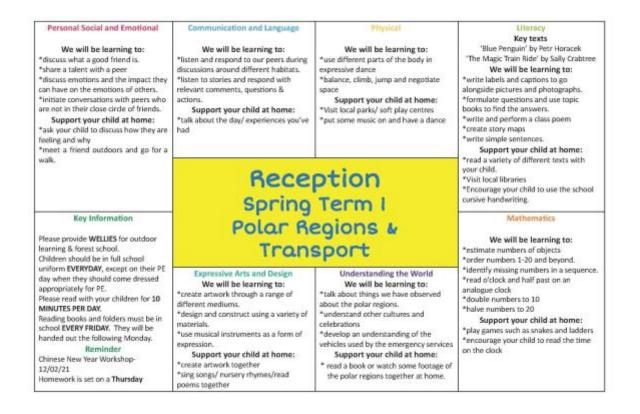
These are challenging times for everyone, remember the 'little and often' approach when working with young children. Don't expect children to be able to concentrate for long periods of time and I can't remind you enough that children LEARN THROUGH PLAY. Quality play is so important, make all of the activities as play based as possible, this will engage and excite your child, this way they'll have fun and won't even realise they're learning.

I have included a range of activities, some require more adult involvement than others. It is important to give your child a range of learning experiences throughout the day, some adult directed, some supported and some independent. This variety helps your child's development. You will find things that need lots of direction initially will shift to become more independent activities over time, as this happens, you can increase the challenge and expectations.

## These will be posted on Google Classroom at the beginning of each week:

- Recorded Powerpoint of directed tasks includes Literacy, Maths, CL & EAD activities
- Daily phonics activities focussing on listening skills/rhythm/rhyme/alliteration
- Activities set on Education City Literacy, Maths, Science (dependent on theme of the week)
- Colouring Sheets & counting Sheets
- Fine Motor / pencil control sheets (linked to weekly theme)
- Daily Story Time Videos from Mrs McGee/Miss Sheppard will be posted and a PE activity on a Thursday

## Reception



Please note that the above image details the areas of learning that would have been covered in school. Parents may wish to use this as a reference point to support the activities that can be undertaken at home.

- These will be posted on Google Classroom at the beginning of each day:
- Recorded Powerpoint of directed tasks Over the week this will include 2 Literacy,

- 2 Maths & 1 other Area of Learning, plus Expressive Arts and Design or Fine Motor tasks to complete RWI videos & link to Oxford Owl Activities,
- Education City Literacy, Maths, Science (dependent on the theme of the week),
- Daily Story Time Videos from Reception staff and a PE activity once a week
- We have also included a couple of folders on Google Classroom for EYFS parents to dip in and out of: 'Top 10' Activities for Remote Learning with EYFS children (for each area of learning, including Forest School activities)
- Fun things to Try at Home playdough recipe, homemade paints, science experiments etc

	9.00 - 9.10am	9.10 - 10.10am	10.10 - 10.30am	10.35 - 10.45am	10.45 - 11.45am	12.00 - 1.00pm	1.00 - 1.15pm	1.15pm onwards
Monday	Log in/ Register	Literacy		Log in/ Register	Maths	1025-00	Log in/ Register	Story & directed tasks
Tuesday	Log in/ Register	Literacy	Break	Log in/ Register	Maths	itime	PE - see links on Goog Classroom No 'Live lessons'	
Wednesday	Log in/ Register	Literacy		Log in/ Register	Maths	Break/Lunchtime	Log in/ Register	Story & directed tasks
Thursday	Log in/ Register	Literacy		Log in/ Register	Maths	Break	Log in/ Register	Story & directed tasks
Friday	Log in/ Register	Literacy		Log in/ Register	Maths		Log in/ Register	Story & directed tasks

## Year 1 - Live lesson timetable

<u>Directed tasks</u> - The class teacher will instruct your child to complete an independent task based on either -Science, Geography, History, Art, PSHE etc and this time should also be used to watch the Read Write Inc. (RWI) lesson. The work should then be uploaded to Google Classroom.

\* Also available via Google Classroom:- Information for parents. In this area we will add any useful information e.g. 'How to upload photos to Google Classroom' - Useful Resources. This area contains additional resources to support your child's learning e.g. 'Word mat', 'Number-lines', 'Lined/Squared paper printables'. We will add any extra resources we may think are useful as time progresses.

\* Each week there will also be a new Education City task and a new set of spellings on Spelling Shed for your child to learn. This is continuation of the work set each week as homework - before Christmas.

\* PE lesson activities can be found under each 'Lockdown week'. They are dated and information is attached within that sub-heading.

Please ensure your child logs in on time and if you are having issues please let us know and we will do our best to assist you. The afternoon sessions will be live for the first half hour or so when the class teacher will read a story and introduce the directed tasks. After they have introduced the task, your child will be required to carry out the tasks themselves.

## Year 2

	9.00 - 9.10am	9.10 - 10.10am	10.10 - 10.30am	10.35 - 10.45am	10.45 - 11.45am	12.00 - 1.00pm	1.00 - 1.15pm	1.15pm - 3.00	
Monday	Log in/ Register	Literacy	Log in/ Register Maths		Maths		PE - see links on G Classroom No 'Live lesson		
Tuesday	Log in/ Register	Literacy	Break	Log in/ Register	Maths	itime	Log in/ Register	Story & directed tasks	
Wednesday	Log in/ Register	Literacy		Log in/ Register	Maths	Break/Lunchtime	Log in/ Register	Story & directed tasks	
Thursday	Log in/ Register	Literacy		Log in/ Register	Maths		Log in/ Register	Story & directed tasks	
Friday	Log in/ Register	Literacy		Log in/ Register	Maths		Log in/ Register	Story & directed tasks	

Year 2 - Live	lesson timetable
---------------	------------------

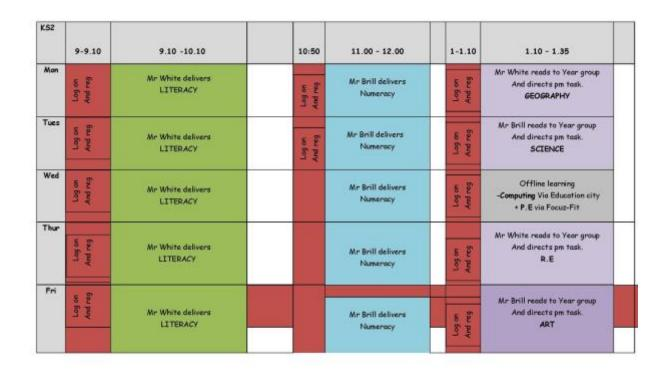
**Directed tasks** – The class teacher will instruct your child to complete an independent task based on either – Science, Geography, History, Art, PSHE etc and this time should also be used to watch the Read Write Inc. (RWI) phonic lesson. The work should then be uploaded to Google Classroom.



Year 3 - Online lesson delivery.

Please upload photos of any of the work you complete on google classroom.

We will be starting with our Science topic which is Rocks and Soils before moving onto our Geography topic. This should give you time to do any extra research you may wish to do. We will continue to add a few extra resources onto google classroom for you to use and complete if you feel you would like some extra activities to do. There will also be activities on Education City and don't forget keep on top of your tables on TTRS.



Year 4 will teach remotely via Google meet. The links will be posted daily before each lesson starts. We will be using a mix of live flip-charts, PowerPoint, mymaths, Oak academy and education city to facilitate a weekly timetable that closely reflects the one Year 4 undertook whilst at school.

We will post the necessary worksheets for each lesson the day before giving you ample time to find and print. (If you are able). The worksheets we post are to be completed in the 'live' lesson and not prior. The set tasks can be completed on sheets of plain or lined paper and the online sheets used for reference.

Day	9am - 9.10am	9.10am _ 10.10am	10.10am – 10.30am	10.35am - 10.45am	10.45am – 11.45am	12pm _ 1pm	1pm _ 1.15pm	1.15pm	1.30pm Topic – science/History/ Geography
Monday	Log on to Google classroom/anople most & registration	Maths – P – Mrs Thomhill F – Mrs Mander	Break	Ling on to Google dataroom/google moet & registration	Literacy/PoR P - Mrs Thornhill F - Mrs Mander Mrs Hope's group	Lunch	Log on to Google classroom/ google meet & registration	Story session & directed task	Topic & directed independent task
Tuesday	Log on to Google: classroom/google mon- & registration	Maths P – Mrs Thomhill F – Mrs Mander	Break	Ligran to Geogle classoom/geogle meet & contraction	Literacy/PoR, P - Mrs Thornhill F-Mrs Mander Mrs Hope's group	Lunch	Log on to Geogle stataroom/ geogle ment & registration	Story session & directed task	Topic & directed independent task
Wednesday	Lig of to Google classroom/gragie most & regulation	Maths P – Mrs Thomhill F – Mrs Mander	Break	Ling sin te Geogle classrdoor/google meet & registration	Literacy/PoR. P – Mrs Thornhill F- Mrs Munder Mrs Hope's group	Lunch	Lug un to Google classroom/ google meet & registration	Story Session & directed task	Topic & directed Independent task
Thursday	Lug on to Gosgle classroom/google innet & registration	Maths P – Mrs Thomhill F – Mrs Mander	Break	Log on to Geogle class open/gougle mort & registration	Literacy/PoR. P - Mrs Thorntill F- Mrs Mander Mrs Hope's group	Lunch	Lag an to Google classroom/ google meet & registration	Story session & directed task	Topic & directed independent task
Friday	Eng on to Google Electrony/groups most & registration	Maths P – Mrs Thomhill F – Mrs Mander	Break	Ling on to Georgie dateroom/google meet & registration	Literacy/PoR. P - Mrs Thurnhill F-Mrs Mander Mrs Hope's group	Lunch	Log on to Google Slavsruor/guogle meet & registration	Story session & directed task	Independent work – Joe Wickes (You Tube/PE) Ed City– (Science Content

#### Year 5 Remote learning timetable – January 2021

Year 5 teachers will be using 'Google Meet' and sending individual classes invites to join for each session, all work will be uploaded on to 'Google classroom'. Children will also be expected to use sites such as My Maths and Education City.

Year 6 2020/2021

	9.00 - 10.10	Break	10.45 – 11.55am	Lunch 12.00 - 1.00	1.00- 1.25	1.30
Monday	Literacy		Mathematics		Class Book	Topic/Science
Tuesday	Literacy		Mathematics		Class Book	Topic/Science
Wednesday	Literacy		Mathematics		Class Book	Topic/Science
Thursday	Literacy		Mathematics		Class Book	Topic/Science
Friday	Literacy Vocabulary Spelling Test		Mathematics		Class Book	Topic/Science

Your child will join the English and Maths group that they were set in school. Each group has its own classroom. At the designated time they need to click the link at the top of the classroom and join their teacher and their classmates.

The afternoon session will be based in their registration classes; they should click the link at the top for their class: Curie or Churchill.

Further learning resourcesare available from Ryefield Primary School



Click <u>here</u> to access the online learning resources available on the school's website.